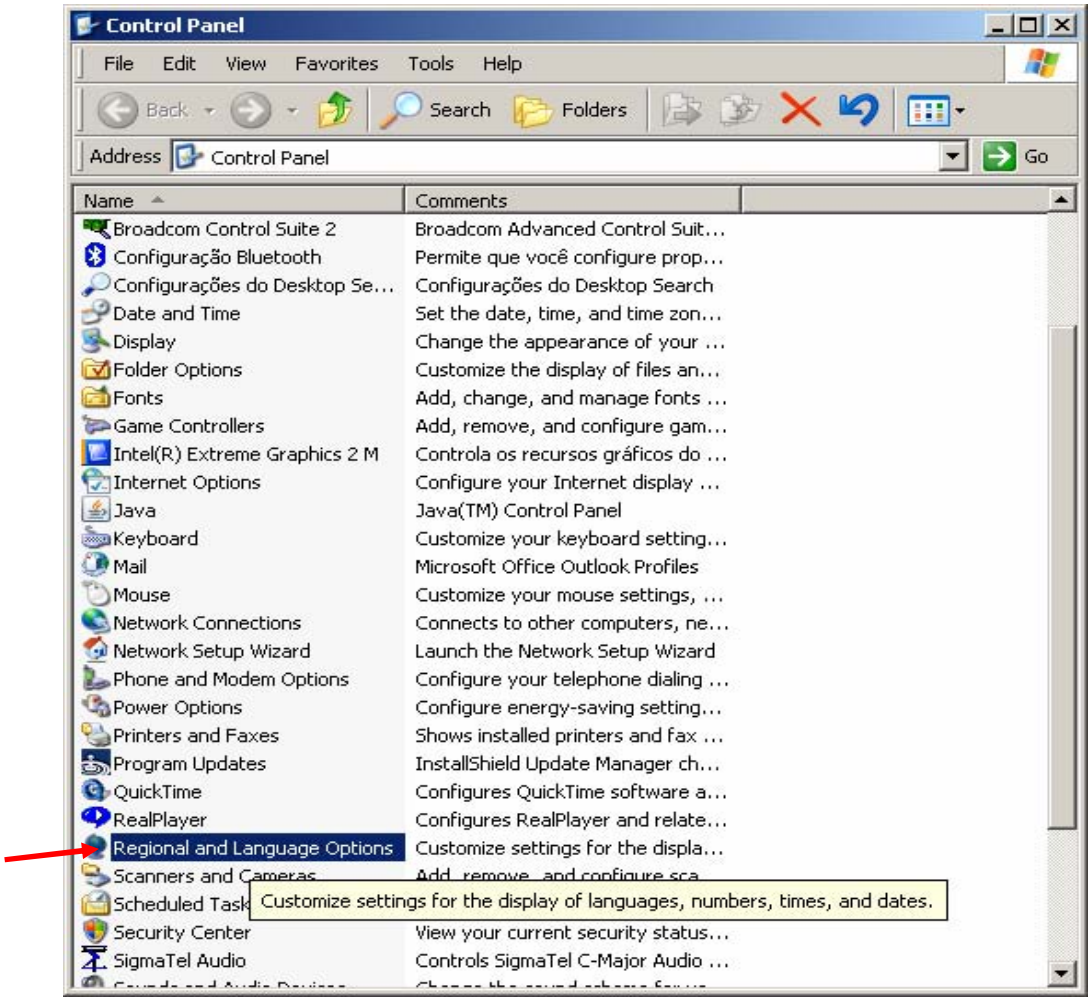
Control Panel
File Edit View Favorites Tools Help
Back Search Folders
Address Control Panel Go
Name Comments
Broadcom Control Suite 2 Broadcom Advanced Control Suit...
Configuração Bluetooth Permite que você configure prop...
Configurações do Desktop Se... Configurações do Desktop Search
Date and Time Set the date, time, and time zon...
Display Change the appearance of your ...
Folder Options Customize the display of files an...
Fonts Add, change, and manage fonts ...
Game Controllers Add, remove, and configure gam...
Intel(R) Extreme Graphics 2 M Controla os recursos gráficos do ...
Internet Options Configure your Internet display ...
Java Java(TM) Control Panel
Keyboard Customize your keyboard setting...
Mail Microsoft Office Outlook Profiles
Mouse Customize your mouse settings, ...
Network Connections Connects to other computers, ne...
Network Setup Wizard Launch the Network Setup Wizard
Phone and Modem Options Configure your telephone dialing ...
Power Options Configure energy-saving setting...
Printers and Faxes Shows installed printers and fax ...
Program Updates InstallShield Update Manager ch...
QuickTime Configures QuickTime software a...
RealPlayer Configures RealPlayer and relate...
Regional and Language Options Customize settings for the displa...
Scanners and Cameras
Scheduled Task
Customize settings for the display of languages, numbers, times, and dates.
Security Center View your current security status...
SigmaTel Audio Controls SigmaTel C-Major Audio ...

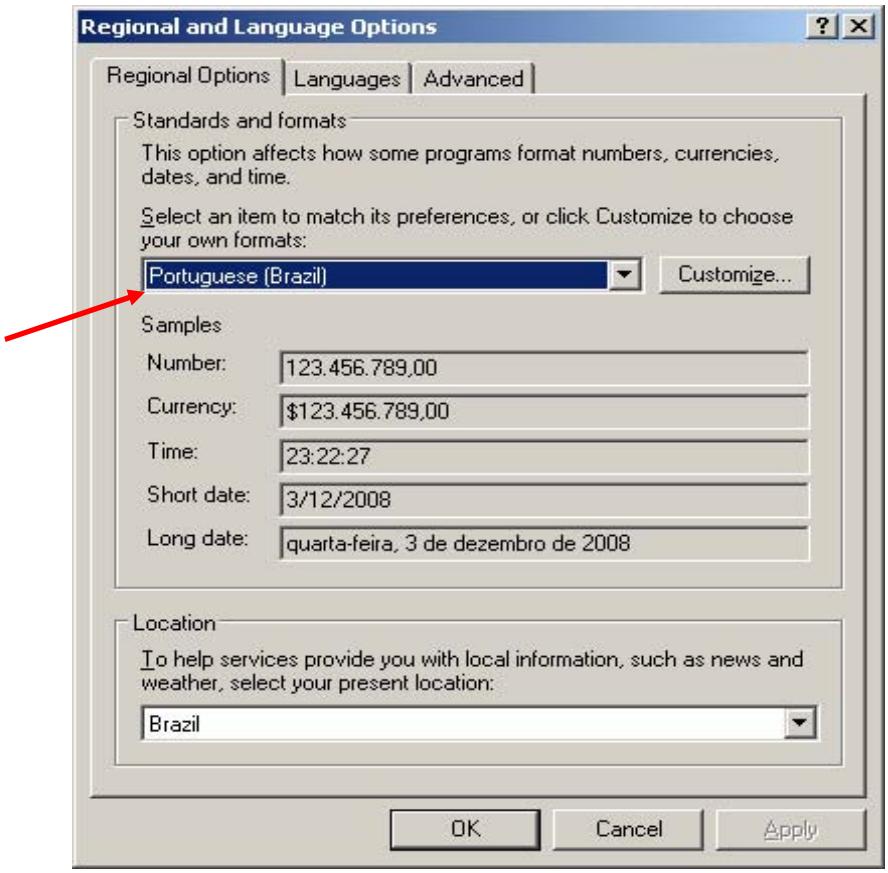
Regional and Language Options
Regional Options
Languages
Advanced
Standards and formats
This option affects how some programs format numbers, currencies, dates, and time.
Select an item to match its preferences, or click Customize to choose your own formats:
Portuguese (Brazil)
Customize...
Samples
Number: 123.456.789,00
Currency: $123.456.789,00
Time: 23:22:27
Short date: 3/12/2008
Long date: quarta-feira, 3 de dezembro de 2008
Location
To help services provide you with local information, such as news and weather, select your present location:
Brazil
OK
Cancel
Apply

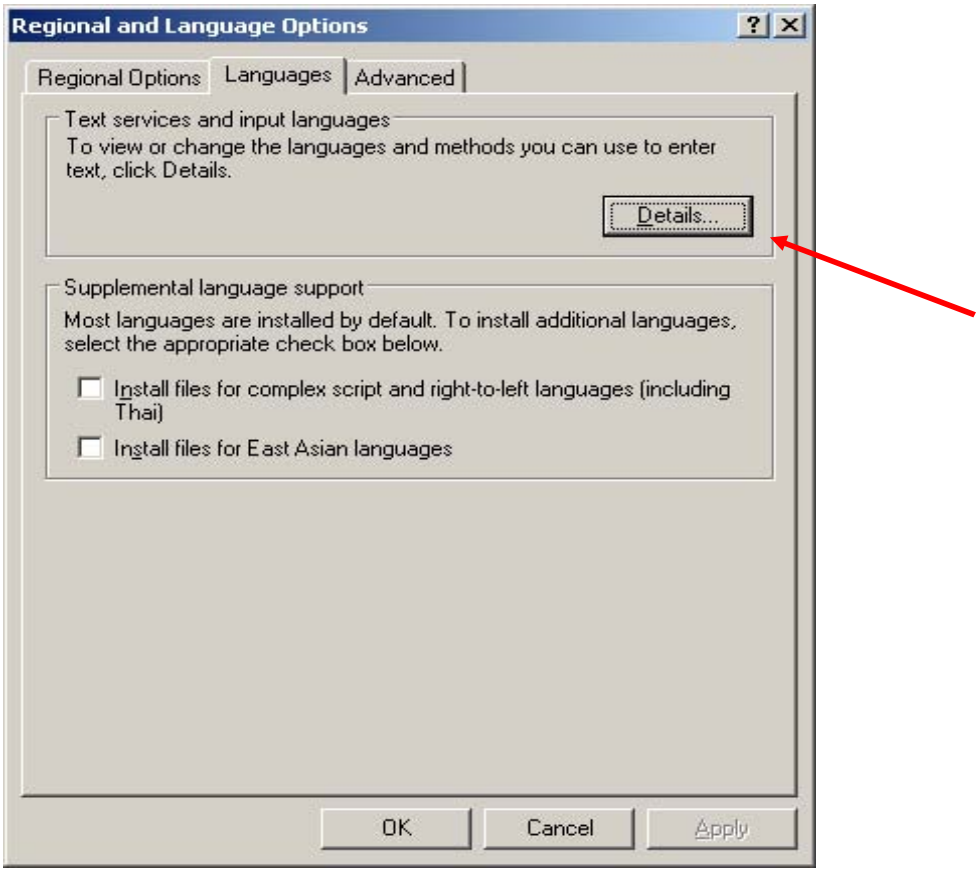
Regional and Language Options
Regional Options
Languages
Advanced
Text services and input languages
To view or change the languages and methods you can use to enter text, click Details.
Details...
Supplemental language support
Most languages are installed by default. To install additional languages, select the appropriate check box below.
Install files for complex script and right-to-left languages (including Thai)
Install files for East Asian languages
OK
Cancel
Apply

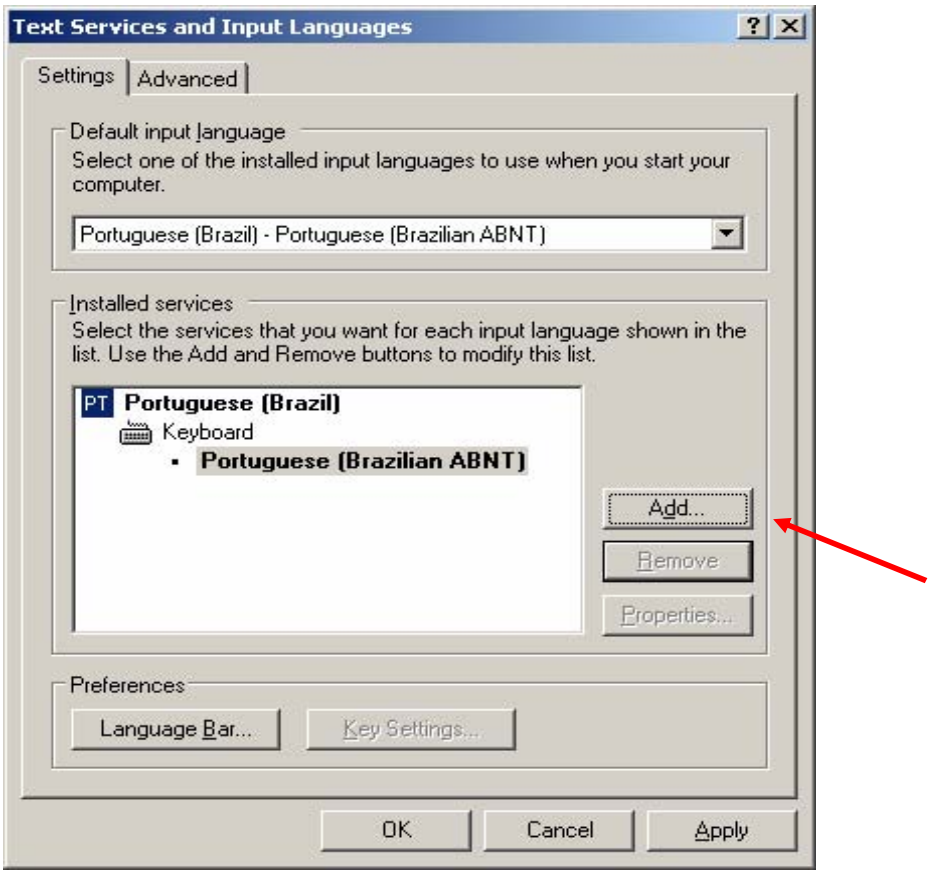
Text Services and Input Languages
Settings
Advanced
Default input language
Select one of the installed input languages to use when you start your computer.
Portuguese (Brazil) - Portuguese (Brazilian ABNT)
Installed services
Select the services that you want for each input language shown in the list. Use the Add and Remove buttons to modify this list.
PT Portuguese (Brazil)
Keyboard
Portuguese (Brazilian ABNT)
Add...
Remove
Properties...
Preferences
Language Bar...
Key Settings...
OK
Cancel
Apply

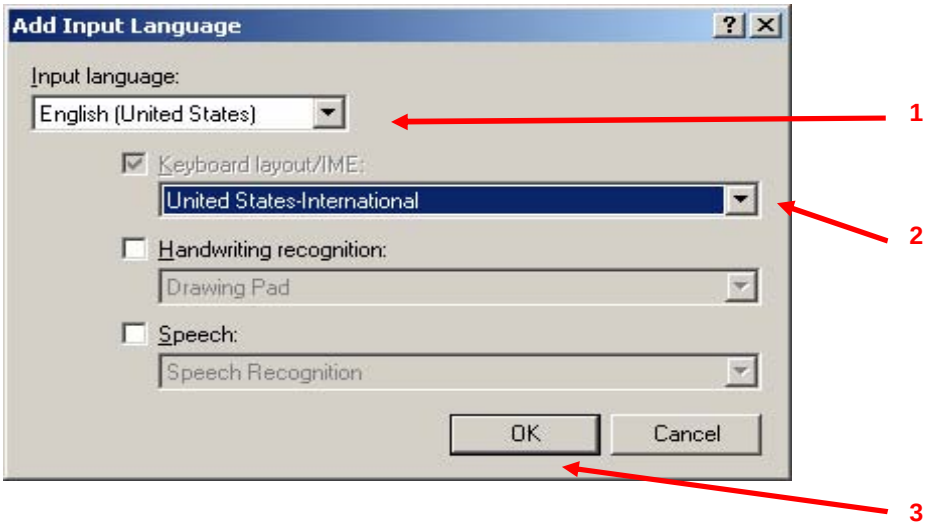
Add Input Language
Input language:
English (United States)
Keyboard layout/IME:
United States-International
Handwriting recognition:
Drawing Pad
Speech:
Speech Recognition
OK
Cancel
1
2
3

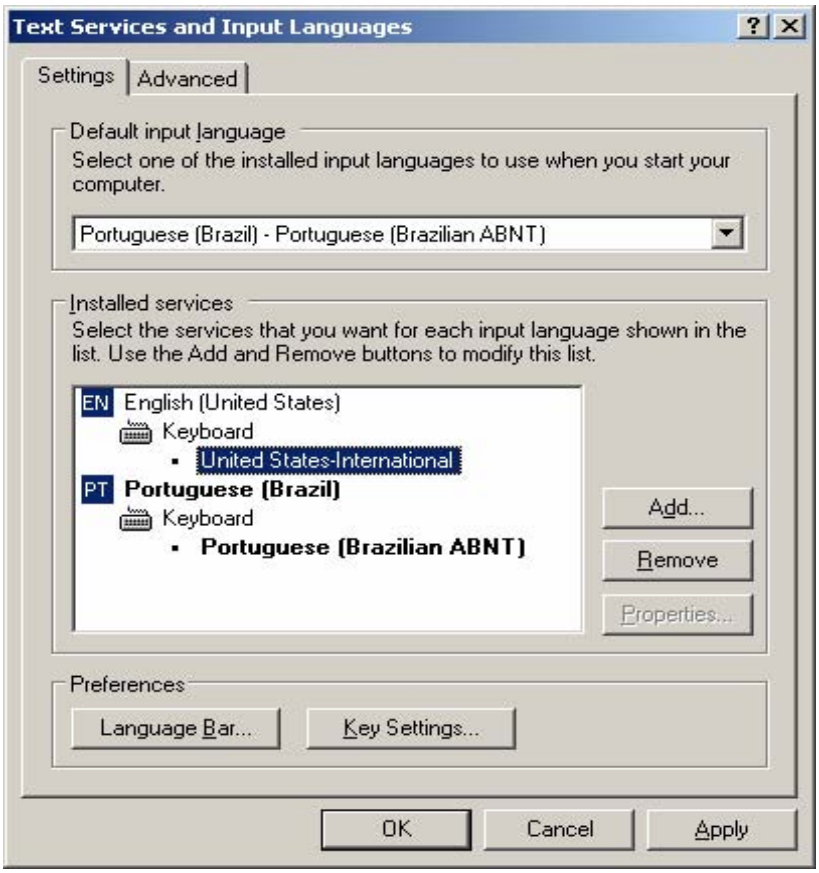
Text Services and Input Languages
Settings
Advanced
Default input language
Select one of the installed input languages to use when you start your computer.
Portuguese (Brazil) - Portuguese (Brazilian ABNT)
Installed services
Select the services that you want for each input language shown in the list. Use the Add and Remove buttons to modify this list.
EN English (United States)
Keyboard
United States-International
PT Portuguese (Brazil)
Keyboard
Portuguese (Brazilian ABNT)
Add...
Remove
Properties...
Preferences
Language Bar...
Key Settings...
OK
Cancel
Apply

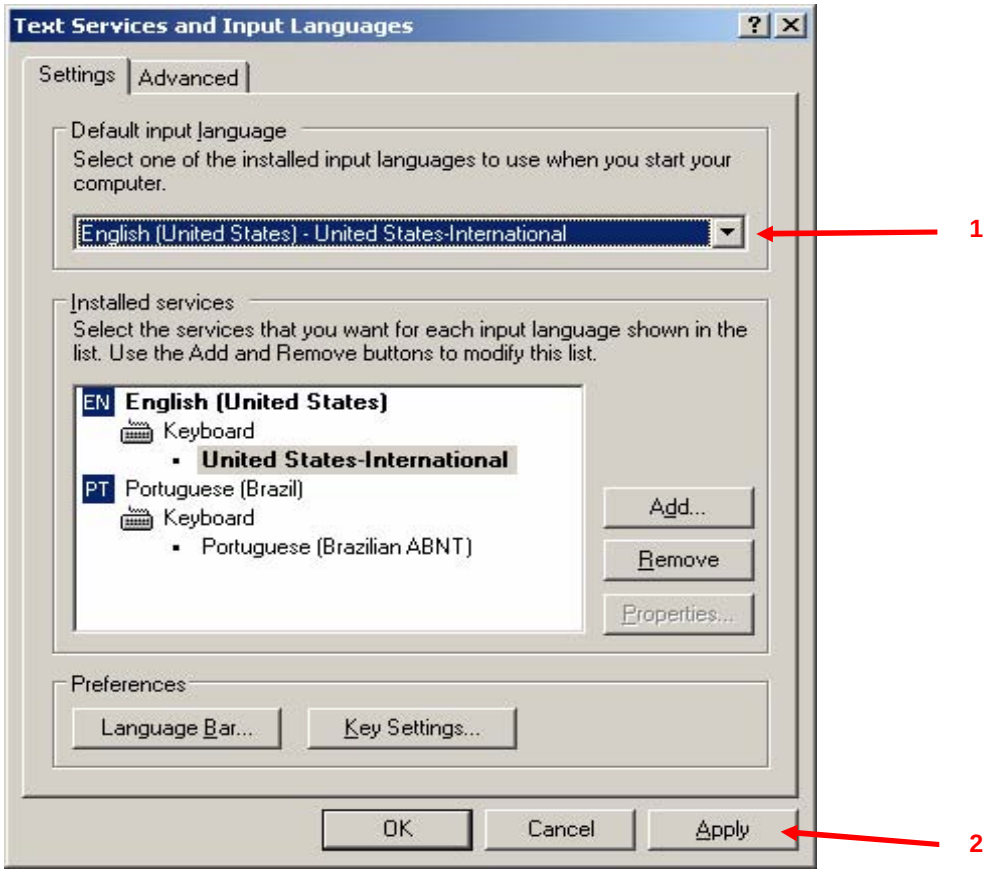
Text Services and Input Languages
Settings
Advanced
Default input language
Select one of the installed input languages to use when you start your computer.
English (United States) - United States-International
1
Installed services
Select the services that you want for each input language shown in the list. Use the Add and Remove buttons to modify this list.
EN English (United States)
Keyboard
United States-International
PT Portuguese (Brazil)
Keyboard
Portuguese (Brazilian ABNT)
Add...
Remove
Properties...
Preferences
Language Bar...
Key Settings...
OK
Cancel
Apply
2